



TRUCKS & BUSES

SECTOR OVERVIEW

December-18

• 1



Trucks & Buses | Table of Content

Contents:	Page No
Industry Snapshot	3
Products	4
Sector Overview	5
Supply Side	7
Market Share	8
Industry Development	10
Opportunities and Risks	11
Bibliography	12



AUTOMOBILE | Industry Snapshot

Automobile Sector
Contribution to LSM: 4.6%

Production | TRUCKS, TRACTORS & BUSES | FY18

Trucks: 9,675

units



Growth YoY: ~13%

Tractors:

71,894 units



Growth YoY: ~33%

Buses: 762

units



Decline YoY: -28%

AUTOMOBILE | Trucks & Buses | Products





•HFC-1061-K **JAC Buses**

•HFC-1061-KB



Hinopak Motors Hino Trucks Hino Buses



Master Foton 3 Ton Loading Capacity

Master Motors Master Trucks Master Buses

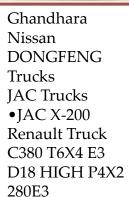


Master Grande 6 Ton Loading Capacity



Master Line







Ghandhara Industries **ISUZU Trucks**

- N Series Trucks
- •F Series Trucks
- •F Series Prime Movers **ISUZU Buses** D-Max Pickup









Rigid

•FAW Tiger

•J5M 220

















TRUCKS & BUSES | Sector Overview

Trucks:

- ❖ Pakistan Truck Industry has witnessed growth on a timeline basis, especially in the past five years due to demand arising from increased economic activity, particularly through CPEC.
- Trucks production has gone up to 9,675 units per annum in FY18 as compared to 4,039 units manufactured in FY15.
- Sales of Trucks decreased during first 4MFY19 due to following reason
 - Ban on non-filers to buy vehicles
 - Rising diesel prices
 - Increase in prices of trucks fur to rupee devaluation
 - Increased auto financing cost due to increase in policy rate.

Trucks	4MFY19	FY18	FY17	FY16	FY15
Production Units	2,746	9,675	8,531	6,452	4,039
Growth YOY	-15%	13%	32%	60%	51%



TRUCKS & BUSES | Sector Overview

Buses:

- Bus production segment has witnessed a uncertain demand in the recent past on account of following factors:
- Volatile demand from corporate sector
- Imported buses taking the market share from locally assembled buses
- Mega projects like Metro buses are changing public preferences for intercity transport services.
- Availability of two wheelers at affordable prices also had a negative impact on demand for buses.

Buses	4MFY19	FY18	FY17	FY16	FY15
Production Units	342	803	1,118	1,070	575
Growth YOY	-4%	-28%	4%	86%	3%

Source: Pakistan Economic Survey & PAMA



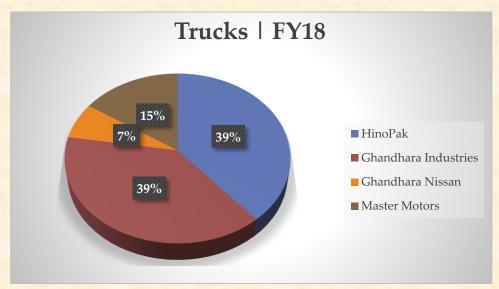
INDUSTRY | Supply Side

Trucks & Buses Assemblers in Pakistan

Listed on PSX	Members of Pakistan Automotive Manufacturers Association (PAMA)	Non-members of PAMA
Hinopak Motors Ltd.	Hinopak Motors Ltd.	Dysin Automobiles Ltd. (distributor)
Ghandhara Industries Ltd.	Ghandhara Industries Ltd.	Afzal Motors (Pvt) Ltd. (assemblers)
Ghandhara Nissan Ltd.	Ghandhara Nissan Ltd.	Al-Haj FAW motors (Pvt.) Ltd. (distributor & assembler)
	Master Motor Corporation Ltd.	

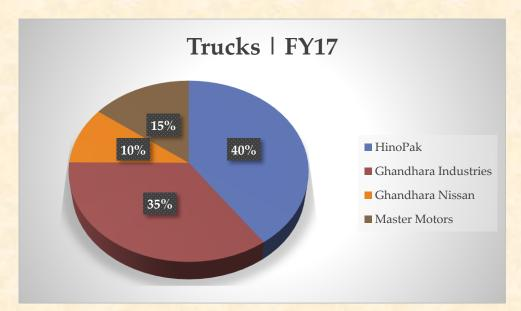


MARKET SHARE | Trucks



 Market share of Ghandhara Industries Limited increased during the period from 35% to 39% in FY18.

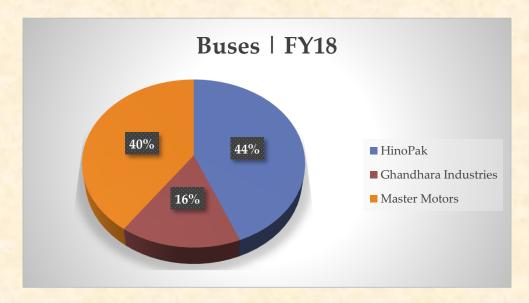
Market share of the Ghandhara
 Nissan decreased during the period after the discontinuation UD trucks.

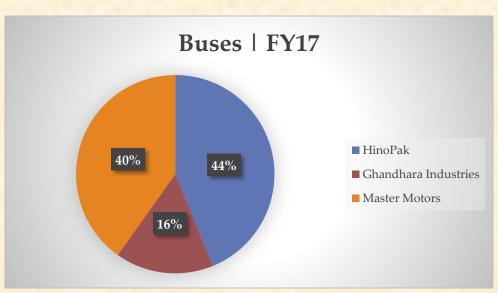


- Market share of other local players who are not reporting data to PAMA is not included.
- Pressure on profitability amongst local players will rise after increase in prices of imported raw material.



MARKET SHARE | Buses





- Demand for buses is on a declining trend, registering on a dip of ~48% YoY.
- Master Motor takes up Market share from HinoPak
- Ghandhara Industries market share also increased during the period from 23% in FY17 to 165 in FY18.
- Imported buses impacting the market share of local players.
- Modern transport system is an additional factor to dampen the demand of buses for inter-city transport along with availability of two wheelers at affordable prices.



INDUSTRY DEVELOPMENTS | Trucks & Buses

- Automobiles Companies collaboration with local conglomerates to enter into Pakistani Automobile market including Hyundai, KIA and Volkswagen.
- Renault and Ghandhara Nissan joint venture to launch heavy duty trucks.
- The local industry faces multiple challenges. Used trucks off-road dumpers, chassis, tanker and concrete mixtures are converted into prime movers and trucks, unless abuse of import authorization is controlled, the local bus and truck may not be able to achieve full potential.
- CPEC Initiatives to boost truck demand.



OPPORTUNITIES & RISKS | Trucks & Buses

Opportunities

- Import substitution; local players replacing imports
- Interest of foreign players; entry of foreign players in the market
- Positive impact to be driven from CPEC projects
- Opportunity to export buses to Middle East, Africa and Afghanistan.

Risks:

- Rising Interest Rates
- Ban on non-filers
- Devaluation of local currency
- Oil pipeline will impact demand for prime movers



Bibliography

- http://www.pama.org.pk/images/stories/pdf/historical-data.pdf
- https://pama.org.pk/images/stories/pdf/AIDP/AIDP.pdf
- http://www.engineeringpakistan.com/ADP%202016latest.pdf
- http://www.pbs.gov.pk/sites/default/files//industry_mining_and_energy/qim/2018/QIM%20webnote%20f or%20sep%2018.pdf
- http://www.finance.gov.pk/survey/chapters 18/Economic Survey 2017 18.pdf
- http://www.pama.org.pk/statistical-information/sales-production/monthly-sales-production

	Analysts	Muhammad Nadeem Sheikh Financial Analyst nadeem.sheikh@pacra.com	Saniya Tauseef Supervisory Senior saniya.tauseef@pacra.com	Jhangeer Hanif Unit Head – Ratings jhangeer@pacra.com
--	----------	--	--	---

Contact Number: +92 42 3586 9504

DISCLAIMER

PACRA has used due care in preparation of this document. Our information has been obtained from sources we consider to be reliable but its accuracy or completeness is not guaranteed. The information in this document may be copied or otherwise reproduced, in whole or in part, provided the source is duly acknowledged. The presentation should not be relied upon as professional advice

• 12