



Poultry Feed | Types

- Output: Feed variants for poultry farms
- Types of Feeds: Starter feed, Growing feed, Layer feed and Broiler feed
- Forms of Feed: Mash, Crumbles and Pellets



Poultry Feed Industry | Global Dynamics

Global Regions:

Region	Layers	Broilers	Turkey	Others	Total	Regional Share
Middle East	5.5	9.2	0.3	0.2	15.2	3%
Africa	8.5	11.3	0.2	0.1	20.1	4%
North America	13.6	51	7.4	0.2	72.2	16%
Latin America	20.9	62.2	0.8	0.1	84	19%
Europe	28.8	47.5	5.7	3.5	85.5	19%
Asia-Pacific	66.1	105.9	0.2	2.6	174.8	39%
Total	143.4	287.1	14.6	6.7	451.8	100%
Feed Tonnage (Mln MT)					

From a Global perspective, the feed industry can be valued at around ~\$460bln. Alltech roughly estimates that poultry constitutes 36% of the total industry ~ \$ 166bln

Specie Type:

Types	Share Tonnage	Share %
Broilers	287	64%
Layers	143	32%
Turkey	15	3%
Others	7	1%
	452	

Feed Tonnage (Mln MT)

Source: 2017 & 2018 Alltech Global Feed Survey



- The combined production of China and the U.S. is close to onethird of global production 29% in layer and 36% broiler feed
- These two countries have been the top two in feed production since the first survey in 2011

Poultry Feed Industry | Global Dynamics

Average Global Feed Prices

Global Av	erage Lay	yers Bro	oilers
	2017	\$363	\$418
	2016	\$370	\$422
Change (%	%)	-1.9%	-0.9%

2016 Witnessed decrease of 7% in Global Average prices of both Layer and Broiler Feed prices

Source: 2017 & 2018 Alltech Global Feed Survey



Poultry Feed - Layer

- Bird's body weights is associated with feed consumption per day, that differs for layers and broilers
- Aim of layer's diet is to optimize egg production, in terms of egg number and egg size.
- Peak of laying is around 32 weeks
- Table shows egg laying bird's feed consumption per day in grams as per age

Age	Feed Consumption (g/day)
Week 1- 17	13-80
Week 18 onwards	100-105

Type of feed consumed as per egg laying bird's age:

	Starter	Grower	Pre-layer	Egg Laying Starts	Layer Till Peak	Layer Post Peak
Layer	8 weeks	8-16 weeks	16-18 weeks	18 weeks	18-32 weeks	after 32 weeks



Poultry Feed - Broiler

- Feed for broilers destined to sold as whole bird or in pieces will differ from broiler feed destined to be sold for boneless meat
- For broilers, ideal nutrient density is 3 kg per day consumption for a 2 kg bird
- Table shows broiler's feed consumption per day in grams as per age

Age	Feed Consumption (g/day)
Week 1-5	10 - 100
Week 5-9	100 - 200

• Type of feed consumed as per broiler's age:

	Starter	Grower	Finisher	Total Cycle
Broiler	0-2 weeks	2-4 weeks	last 10 days	35-45 days

Source: PACRA Internal & Industry Sources



Poultry Feed | Inputs

- Composition of feed is a very sensitive area, wrong proportion can lead to massive losses
- 20 to 25 ingredients are used in poultry feed variants
- Maize and Soybean meal are key ingredients in terms of weight and cost

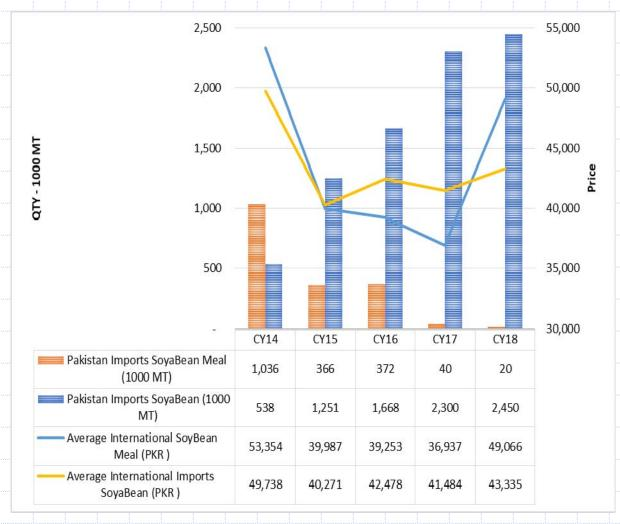
Sample inclusion percentage of ingredients and cost of feed variant:

	Indgrediants	Composition (%)	Cost(PKR) /Kg	Net Cost (PKR)	Share (%)
N	⁄laize	50%	49	25	53%
S	oyabean Meal	28%	55	15	33%
R	ice Polish	10%	18	2	4%
E	ish Meal	3%	61	2	5%
S	unflower Meal	3%	34	1	2%
N	Medical Premix	3%	-	-	0%
Р	oultry By-Product Meal	2%	59	1	3%
Li	imestone Powder / Granular	1%	3	0	0%
		100%		46	100%

Source: PACRA Internal & Industry Sources

Poultry Feed | Inputs | Key Cost Drivers

Soybean And Soybean Meal International Price Vs Pakistan Imports



- Import based market for Soyabean related products
- Increasing trend of import of soyabean (seed) vs Soyaben Meal
- > Decline in International
 Soybean prices, but rise
 in PKR due to
 weakening currency

Soybean Meal



Souce:Index Mundi

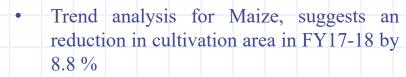


Poultry Feed | Inputs | Key Cost Drivers

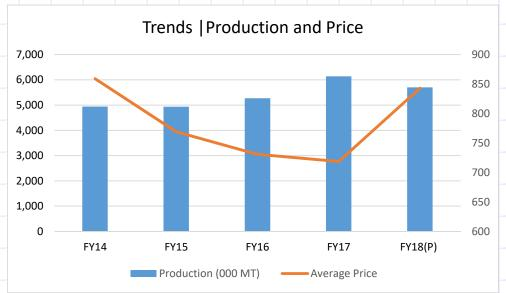


Maize

	Year	I	Area	Produc	ction	Y	eild	Average Price	
		(000 Hectares)	% Change	(000 Tonnes)	% Change	Kg/Hec	% Change	PKR/ 40 Kg	% Change
I	FY14	1,168		4,944	-	4,233	_	859	0%
F	FY15	1,142	-2.2	4,937	-0.1%	4,323	2.1	769	-10%
F	FY16	1,191	4.3	5,271	6.8%	4,426	2.4	731	-5%
F	FY17	1,348	13.2	6,134	16.4%	4,550	2.8	718	-2%
I	FY18(P)	1,229	-8.8	5,702	-7.0%	4,640	2	843	17%



- Decrease in production by 7%
- Price of Maize prices remained high during FY18 (up by 17%)



Source: Pakistan Economic Survey FY18

Index Mundi



Poultry Feed Industry Structure | Pakistan

~150 Registered Feed Mills

~200 Unregistered Feed Mills

~8MIn MT of Feed Production (FY18)

Source: Pakistan Poultry Association



Top 10 Feed Industry Players

No.	Client	Capacity (MT)
1	Sadiq Feeds	1,664,000
2	Hi-Tech Feeds	1,123,000
3	Asian Poultry Feed	420,000
4	National Feeds	384,000
5	Big Feeds	336,000
6	Supreme Feeds	336,000
7	Capital Feeds	285,120
8	Sharif Feeds	252,000
9	Lahore Feeds	252,000
10	Shabbir Feeds	228,000
11	Shujabad Agro	225,000
	Total	5,505,120

Source: PACRA Internal & Industry Sources



Regulatory Structure

	F	Regulatory Structure
AA.A		Stage of Imposition
Custom Duty	2%	Import of feed manufacturing machinery
Sales Tax	7%	Local-Feed manufacturing machinery
Sales Tax	10%	On Soybean meal, maize, rice, wheat, fish
Baks Tax	1070	meal & poultry by-product meal
Sales Tax	Exempt	On Canola/Sunflower Meal
Income Tax	4%	With Holding Tax

- Import from China results in an exemption of duty due to Free Trade Agreement
- UAE Govt. has lifted the ban on import from Pakistan's poultry industry. This is quite encouraging as gulf region is a big export market

Analysts	Adnan Dilawar Unit Head adnan@pacra.com
	Contact Number: +92 42 3586 9504

DISCLAIMER

PACRA has used due care in preparation of this document. Our information has been obtained from sources we consider to be reliable but its accuracy or completeness is not guaranteed. The information in this document may be copied or otherwise reproduced, in whole or in part, provided the source is duly acknowledged. The presentation should not be relied upon as professional advice.