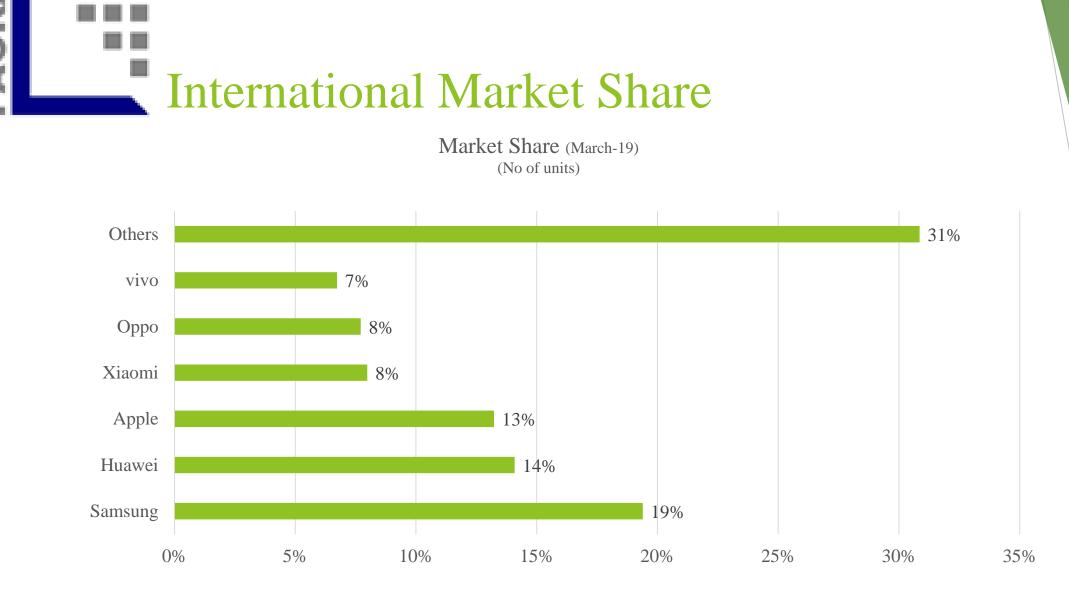




Mobile Phone & Allied Products

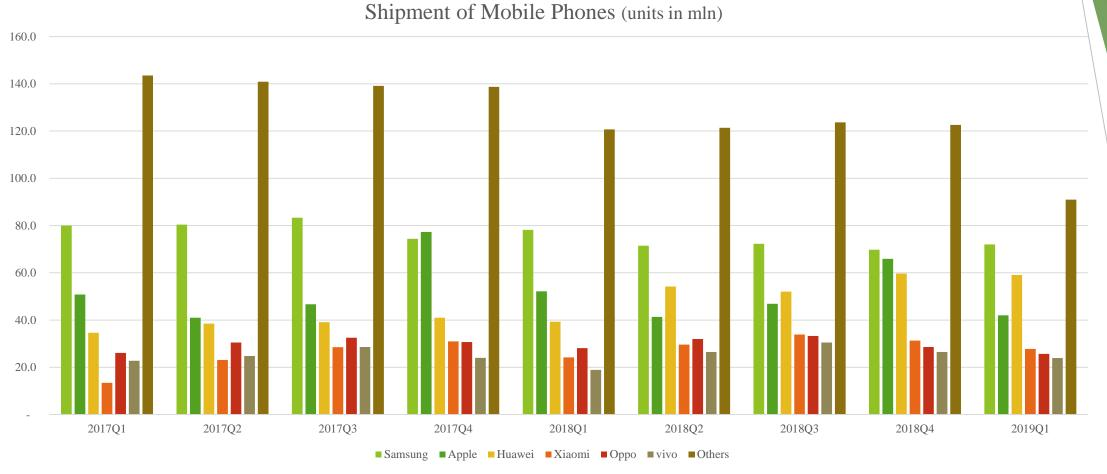


Content	Slide No
International Market Share	3
Global Shipments	4
Smartphone Penetration	5
Top Smartphone Exporters	6
Local Market Share	7
Supply Chain Pakistan	8
Import of Mobile Phones	9
Top Players in Local Market	10
Duty Structure	11
Local Distribution Network	12
Industry Outlook	13
Bibliography	14



- More than ~600 mobile phone brands compete in international market
- ▶ Top 6 players dominate the market having a share of ~66%.
- Flagship products of Samsung and Apple continue to face tough competition from more affordable smartphones.
- Mobile phones claim ~44% share in global Technical Consumer Goods market in 2018.

Global Shipments



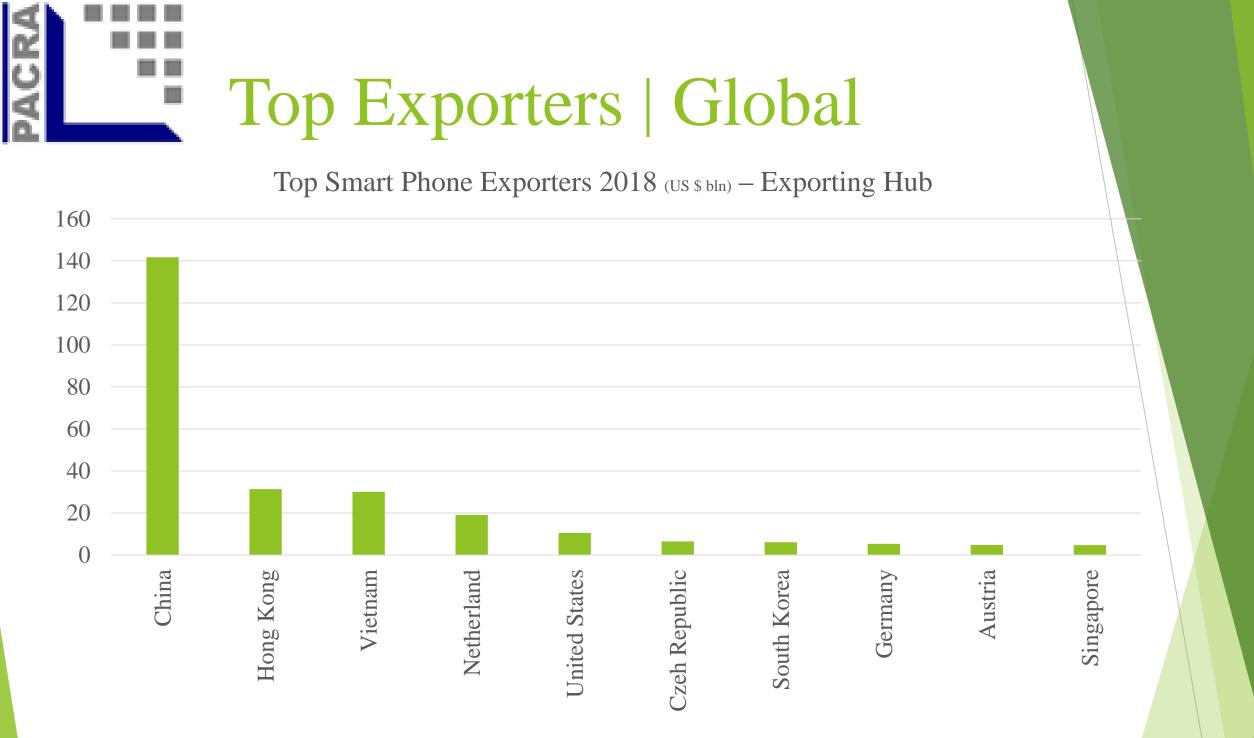
- Mobile phones worth of US\$ 522 billion were sold in CY18 with ~5% YOY growth.
- Huawei showed strong growth as the total shipment grew by ~34% during 2018 followed by ~24% growth of Oppo.
- Improved marked share in China, Asia and parts of Europe by Chinese brand was a major contributor to the growth of Huawei.
- Total global smartphone shipments decreased by ~2% to 1,535 million globally.

Smartphone Penetration

Ran k	Country	Total Population (mln)	Smartphone Users (mln)	Smartphone Penetration
1	China	1,415	783	55%
2	India	1,354	375	28%
3	United States	327	252	77%
4	Russian Federation	144	92	64%
5	Brazil	211	87	41%
6	Indonesia	267	73	27%
7	Japan	127	70	55%
8	Germany	82	65	79%
9	Mexico	131	60	46%
10	United Kingdom	67	55	82%
21	Pakistan	200	28	14%

• China has the highest number of smartphone users of ~783 million nearly doubled than the last year, second ranked India having ~375 million users as at September 2018.

- India has ~28% smartphone penetration very low as compared to other top ranked countries
- Pakistan is ranked 21 in terms of smart phone users.
- Total smartphone users of Pakistan stood at ~28 million with user concentration of ~14%.



• China is the largest exporter of mobile phones in the world with ~50% market share of total exported value.





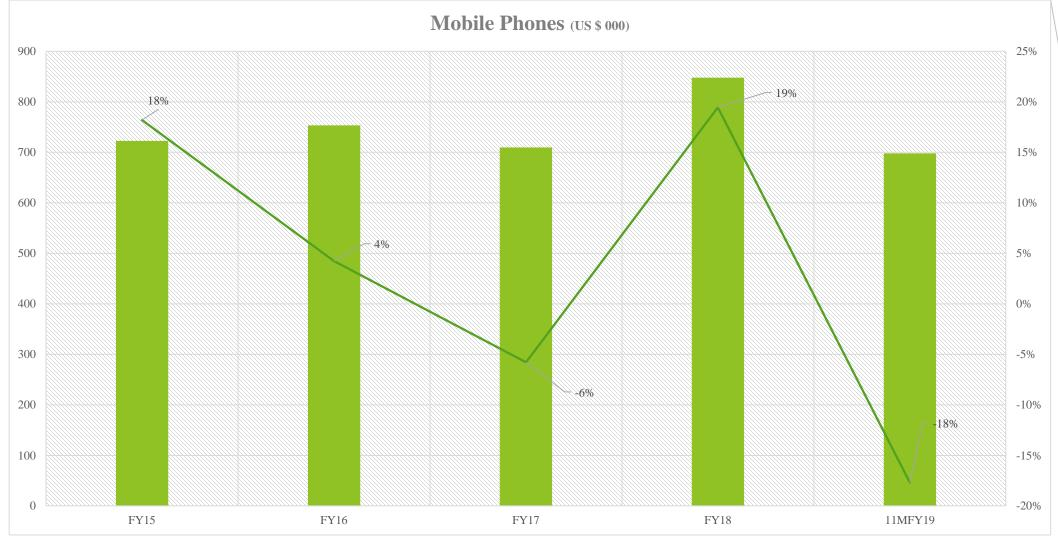
- Much like international mobile phone market, Pakistan's market is also dominated by few players.
- Top six brands constitute ~77% market share of total market while remaining is held by other players.
- Samsung is the largest player with ~41% market share followed by Huawei ~14% and Oppo ~8%.
- Huawei showed good growth since 2013 but still has been outpaced by Samsung.





- Distributors are responsible to sell products and provide after sales services to clients
- Price of the products is being set by manufacturers and all distributors and dealers sell the products at invariable prices which reduces the competition amongst distributors

Import of Mobile Phones | Pakistan



Pakistan relies on imports to meet the demand of mobile phones
Pakistan imported US\$~697.811 million worth of mobile phones during 11MFY19 down ~8.18% on YOY basis alongside ~13% growth in Rupee term.

Top Players in Local Market





OPPO S M A R T P H O N E

Samsung smart phones offered in Pakistan are divided in four major categories including Galaxy S, Galaxy Note, Galaxy A and Galaxy J.

Samsung Galaxy S and Galaxy Note are premium products as Galaxy S10 is price above PKR 200,000

Galaxy A and Galaxy J are medium to low end products. Huawei offered P series, Mate, Honor and Y series smart phones

- Huawei P series and Mate phones are Premium to medium end product products
- Huawei Honor and Y series captures low price products

Medium to low end products including X, A and Y series

Most of the Oppo smart phones are medium to low end priced products.

10



The government has proposed to reduce sales tax and levy on imported mobile phones.

		CURRENT DUTY STRUCTURE FOR MOBILE PHONES 2018-2019						
\$0-\$30	\$31-\$100	\$101-\$200	\$201-\$350	\$351-\$500	\$500+			
180	1,800	2,700	3,600	10,500	18,500			
150	1,470	1,870	1,930	6,000	10,300			
-	-	500	1,500	3,500	7,000			
70	730	930	970	3,000	5,200			
400	4,000	6,000	8,000	23,000	41,000			
	180 150 - 70	180 1,800 150 1,470 - - 70 730	$\begin{array}{c ccccccccccccccccccccccccccccccccccc$	180 1,800 2,700 3,600 150 1,470 1,870 1,930 - - 500 1,500 70 730 930 970	180 1,800 2,700 3,600 10,500 150 1,470 1,870 1,930 6,000 - - 500 1,500 3,500 70 730 930 970 3,000			

PROPOSED DUTY STRUCTURE FOR MOBILE PHONES 2019-2020

TAXES	\$0-\$30	\$31-\$100	\$101-\$200	\$201-\$350	\$351-\$500	\$500+
CD / RD (PKR)	180	1,800	2,700	3,600	10,500	18,500
SALES TAX (PKR)	135	1,320	1,680	1,740	5,400	9,270
LEVY (PKR)	-	-	400	1,200	2,800	5,600
WHT 5.5% (PKR)	70	730	930	970	3,000	5,200
TOTAL PER SET (PKR)	385	3,850	5,710	7,510	21,700	38,570



Distributor	Mobile Sales & Distribution	Airlink Communication	Muller & Phipps	Advance Telecom	Орро	Vivo	Q Mobile
Samsung	✓	\checkmark	✓				
Huawei		\checkmark	✓				
Орро					✓		
Vivo						~	
Nokia				\checkmark			
Q Mobile							\checkmark

Samsung, Huawei and Nokia sell their products through distributors in Pakistan.

➢Oppo, Vivo and Q Mobile has established their own distribution setup.

Industry Outlook

- Huawei to face pressure on account of it being accused by United States.
- Samsung, Oppo and Vivo are well poised to capture market share from Huawei.
- Implementation of Device Identification Registration and Blocking System (DIRBS) is a positive development for the sector. All illegally imported mobile phones will be blocked by PTA which will benefit local distributors.
- Recent devaluation of local currency is expected to impact the demand negatively.
- Current Government has proposed to reduce custom duty and levy on imported mobile phones.
- Considering the above factors overall demand of industry is expected to decrease but imports through green channels may increase considering recent steps by government to curb illegal imports.

Bibliography

- □ <u>https://www.counterpointresearch.com/global-smartphone-share/</u>
- □ <u>http://gs.statcounter.com/vendor-market-share/mobile/worldwide#yearly-2010-2019</u>
- □ <u>http://www.pbs.gov.pk/trade-detail</u>
- https://www.gfk.com/insights/press-release/global-smartphone-sales-reached-522-billionin-2018/
- http://www.worldstopexports.com/cellphone-exports-by-country/
- □ PACRA client universe.

Analysts	Muhammad Nadeem Sheikh	Saniya Tauseef	Jhangeer Hanif			
	Senior Financial Analyst	Supervisory Senior	Unit Head – Ratings			
	nadeem.sheikh@pacra.com	saniya.tauseef@pacra.com	jhangeer@pacra.com			
Contact Number: +92 42 3586 9504						

DISCLAIMER

PACRA has used due care in preparation of this document. Our information has been obtained from sources we consider to be reliable but its accuracy or completeness is not guaranteed. The information in this document may be copied or otherwise reproduced, in whole or in part, provided the source is duly acknowledged. The presentation should not be relied upon as professional advice